ANI-0104POE-XT

1x8 HDMI POE 1080/4K30 CAT6 Extender Splitter, IR Return, w/ 8x Receivers 230 ft (70M) AUTO SETUP







SAFETY INFORMATION



- To ensure the best results from this product, please read this manual and all other documentation before operating your equipment. Retain all documentation for future reference.
- 2. Follow all instructions printed on unit chassis for proper operation.
- 3. To reduce the risk of fire, do not spill water or other liquids into or on the unit, or operate the unit while standing in liquid.
- Make sure power outlets conform to the power requirements listed on the back of the unit. Keep unit protected from rain, water and excessive moisture.
- 5. Do not attempt to clean the unit with chemical solvents or aerosol cleaners, as this may damage the unit. Dust with a clean dry cloth.
- 6. Do not use the unit if the electrical power cord is frayed or broken. The power supply cords should be routed so that they are not likely to be walked on or pinched by items placed upon or against them, paying particular attention to cords and plugs, convenience receptacles, and the point where they exit from the appliance.
- 7. Do not force switched or external connections in any way. They should all connect easily, without needing to be forced.
- 8. Always operate the unit with the AC ground wire connected to the electrical system ground. Precautions should be taken so that the means of grounding of a piece of equipment is not defeated.
- AC voltage must be correct and the same as that printed on the rear of the unit. Damage caused by connection to improper AC voltage is not covered by any warranty.
- 10. Turn power off and disconnect unit from AC current before making connections.
- 11. Never hold a power switch in the "ON" position.
- 12. This unit should be installed in a cool dry place, away from sources of excessive heat, vibration, dust, moisture and cold. Do not use the unit near stoves, heat registers, radiators, or other heat producing devices.
- 13. Do not block fan intake or exhaust ports. Do not operate equipment on a surface or in an environment which may impede the normal flow of air around the unit, such as a bed, rug, carpet, or completely enclosed rack. If the unit is used in an extremely dusty or smoky environment, the unit should be periodically "blown free" of foreign dust and matter.
- 14. To reduce the risk of electric shock, do not remove the cover. There are no user serviceable parts inside. Refer all servicing to qualified service personnel. There are no user serviceable parts inside.
- 15. When moving the unit, disconnect input ports first, then remove the power cable; finally, disconnect the interconnecting cables to other devices.
- 16. Do not drive the inputs with a signal level greater than that required to drive equipment to full output.
- 17. The equipment power cord should be unplugged from the outlet when left unused for a long period of time.
- Save the carton and packing material even if the equipment has arrived in good condition. Should you ever need to ship
 the unit, use only the original factory packing.
- 19. Service Information Equipment should be serviced by qualified service personnel when:
 - A. The power supply cord or the plug has been damaged.
 - B. Objects have fallen, or liquid has been spilled into the equipment.
 - C. The equipment has been exposed to rain.
 - D. The equipment does not appear to operate normally, or exhibits a marked change in performance.
 - E. The equipment has been dropped, or the enclosure damaged.

THIS SAFETY INFORMATION IS OF A GENERAL NATURE AND MAY BE SUPERSEDED BY INSTRUCTIONS CONTAINED WITHIN THIS MANUAL

A NEUVIDEO

SAFETY PRECAUTIONS

Please read all instructions before attempting to unpack, install or operate this equipment and before connecting the power supply. Please keep the following in mind as you unpack and install this equipment:

- Always follow basic safety precautions to reduce the risk of fire, electrical shock and injury to persons.
- To prevent fire or shock hazard, do not expose the unit to rain, moisture or install this product near water.
- · Never spill liquid of any kind on or into this product.
- Never push an object of any kind into this product through any openings or empty slots in the unit, as you may damage parts inside the unit.
- Do not attach the power supply cabling to building surfaces.
- Use only the supplied power supply unit (PSU). Do not use the PSU if it is damaged.
- · Do not allow anything to rest on the power cabling or allow any weight to be placed upon it or any person walk on it.
- To protect the unit from overheating, do not block any vents or openings in the unit housing that provide ventilation and allow for sufficient space for air to circulate around the unit.

DISCLAIMERS

The information in this manual has been carefully checked and is believed to be accurate. We assume no responsibility for any infringements of patents or other rights of third parties which may result from its use.

We assume no responsibility for any inaccuracies that may be contained in this document. We make no commitment to update or to keep current the information contained in this document.

We reserve the right to make improvements to this document and/or product at any time and without notice.

COPYRIGHT NOTICE

No part of this document may be reproduced, transmitted, transcribed, stored in a retrieval system, or any of its part translated into any language or computer file, in any form or by any means — electronic, mechanical, magnetic, optical, chemical, manual, or otherwise — without the express written permission and consent.

© Copyright 2021. All Rights Reserved. Version 1.2 MAY 2021

TRADEMARK ACKNOWLEDGMENTS

All products or service names mentioned in this document may be trademarks of the companies with which they are associated.

TABLE OF CONTENTS

A NEUVIDEO

FEATURES	3
SPECIFICATIONS	.4
OPERATION CONTROLS & FUNCTIONS	
IR PIN DEFINITION	
EDID MODE	8.
CONNECTION DIAGRAM	

INTRODUCTION

This HDMI 1x8 Splitter can distribute (1) HDMI source signal to any (8) display devices. Supports video resolution up to 4K@30Hz 4:4:4. It is designed with (1) HDMI input, (1) HDMI loop output and (8) CAT outputs. The HDMI signal transmission distance can be extended up to 131 ft (40M) at the resolution of 4K30Hz, or 230 ft (70M) at 1080P@60Hz via a single CAT6 cable. The product supports one-way IR return and advanced EDID management. This product has a 3 year warranty.

PACKAGE CONTENTS

Before attempting to use this unit, please check the packaging and make sure the following items are contained in the shipping carton:

- HDMI 1x8 Splitter
- (8) CAT Receiver
- IR Blaster Cable (1.5M)
- (8) IR Receiver Cable (1.5M)
- (2) Mounting Ear
- 12V/2.5A DC Locking Power Adapter
- (8) Machine Screw (KM3x4)
- User Manual

NOTES

For the best results, it is suggested you use pure copper and not copper clad aluminum and use solid, riser rated cable and not stranded cable. Stranded cable has ~20% higher signal attenuation than solid, so its runs need to be shorter.

Contiguous cable runs are preferred. The use of network punch down into patch panels and keystone jacks adds attenuation and runs need to be shorter.

The use of EZ-45® connectors are not recommended as the cable extends outside the end of the RJ45 connector and can act as an inductor of noise.

FEATURES

- HDMI 1.4 and HDCP 1.4 compliant
- Video resolution up to 4K@30Hz (4:4:4) 8-bit
- Support audio formats of LPCM 7.1CH, Dolby True HD, and DTS-HD Master Audio
- Extend the signal transmission distance up to 131 ft (40M) at the resolution of 4K30 or 230 ft (70M) at 1080P@60Hz via a single CAT6 cable
- Supports (1) HDMI input, (1) HDMI loop output and (8) CAT outputs
- Advanced EDID management
- Supports one-way POC function (only from transmitter to receiver)
- · Compact design for easy and flexible installation

SPECIFICATIONS

- HDMI Compliance: HDMI 1.4

 HDOD Compliance: HDMI 1.4

 HDOD Compliance: HDMI 1.4

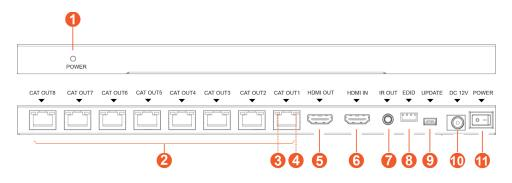
 HDDD Compliance: HDMI 1.4

 HDMI Compliance: HDMI 1.4
- **HDCP Compliance**: HDCP 1.4
- Video Bandwidth: 297MHz/10.2Gbps
 Video Resolution: 480i ~1080p50/60Hz, 4K30Hz (4:4:4)
- Color Depth: 8-bit,10-bit,12-bit (1080p@60Hz); 8-bit (4K30Hz)
- Color Space: RGB, YCbCr 4:4:4/4:2:2. YUV 4:2:0
- Audio Formats: LPCM 7.1CH, Dolby True HD, and DTS-HD Master Audio
- · ESD Protection Human Body Model:
 - ±8kV (Air Discharge)
 - ±4kV (Contact Discharge)
- · Transmitter:
 - Input: HDMI IN [Type A, 19-pin female]
 - · Outputs:
 - HDMI OUT [Type A, 19-pin female]
 - (8) CAT OUT [RJ45] with Indicators
 - Controls:
 - IR OUT [3.5mm Stereo Mini-jack]
 - EDID DIP switch [4-pin]
 - · Update [Micro USB]
- Receiver
 - Inputs:
 - IR IN [3.5mm Stereo Mini-jack]
 - CAT IN [RJ45, 8-pin female]
 - Output: HDMI OUT [Type A, 19-pin female]
- Power Supply: 12V/1A DC Locking Power (US/EU standards, CE/FCC/RoHs certificated)
- Dimensions (WxHxD): Transmitter: 11.6 x 3.2 x .7 in (295x82x18mm) / Receiver: 3.1 x 2.7 x .65 in (79.5x69x16.5mm)
- Weight: Transmitter: 22 oz/628g / Receiver: 4.6 oz/130g
- Housing: Metal Enclosure
- · Color: Grey
- Operating Temperature: 0°C-40°C/32°F-104°F
- Storage Temperature: -20°C-60°C/-4°F-140°F
- Relative Humidity: 20–90% RH (Non-condensing)
- Power Consumption: 19.2W

As product improvements are continuous, specifications are subject to change without notice.

OPERATION CONTROLS & FUNCTIONS

TRANSMITTER PANEL



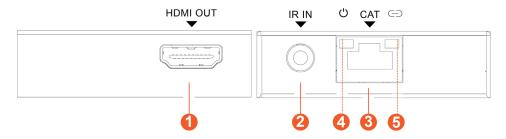
- POWER LED: When the Transmitter is powered on, the red power LED will illunminate.
- CAT OUT (1~8): Connect to the CAT port of the Receiver with a CAT6 cable.
- POWER LED (GREEN): Transmitter supports one-way POC function. When it supplies power to the Receiver through a CAT cable, the Power LED will be on.

4 DATA SIGNAL INDICATOR (YELLOW):

- · Illunimating: HDMI signal with HDCP.
- · Flashing: HDMI signal without HDCP.
- Dark: No HDMI signal.
- VIDEO OUT: HDMI signal loop output port, connect a HDMI display device such as TV or Monitor with an HDMI cable.
- **6 VIDEO IN:** HDMI signal input port, connect to a HDMI source device such as DVD or set-top box with an HDMI cable.
- IR-T: IR signal output port. Connect to IR blaster cable, the IR signal is from "IR IN" port of the Receiver.
- **® EDID DIP SWITCH:** Used to set EDID mode. Please refer to Section "EDID Mode" for details.
- UP DATE: Mini USB update port. Connect to PC for firmware updating.
- DC 12V: DC 12V Power input port.
- **OPOWER SWITCH:** Press the switch to power on/off the device ("-" for on, "o" for off).

OPERATION CONTROLS & FUNCTIONS

RECEIVER PANEL

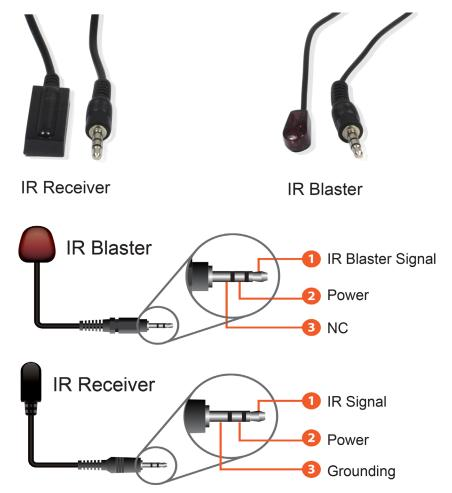


- HDMI OUT: HDMI signal output port. Connect to HDMI display device such as HDTV.
- **10** IR IN: Connect to IR receiver cable, the IR signal will emit to the IR OUT port of the transmitter.
- **3** CAT CAT input port. Connect to the CAT output port of the transmitter with a CAT6 cable.
- POWER LED (GREEN): When the Receiver is powered on, the LED will be on. The device supports POC function, so the Receiver is powered by the Transmitter through a CAT cable.

5 DATA SIGNAL INDICATOR (YELLOW)

- Illunimating: HDMI signal with HDCP.
- · Flashing: HDMI signal without HDCP.
- Dark: No HDMI signal.

IR PIN DEFINITION



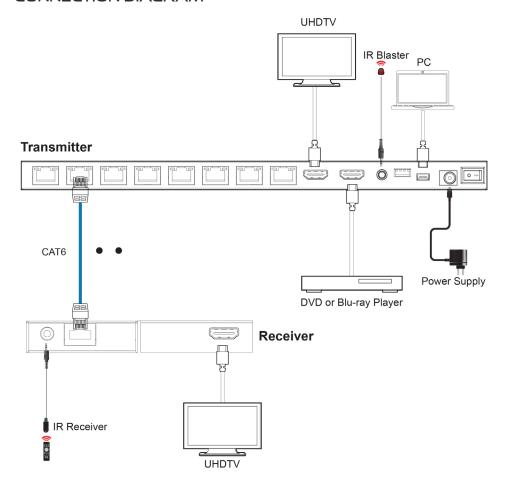
Note: When the angle between the IR receiver and the remote control is \pm 45°, the transmission distance is 0-15 ft (0-5M). When the angle between the IR receiver and the remote control is \pm 90°, the transmission distance is 0-24 ft (0-8M).

EDID MODE

The defined EDID setting list of the product is shown as below:

EDID MODE	EDID DESCRIPTION
0000	1080P, 2CH AUDIO
0001	1080P, DOLBY/DTS5.1
0010	1080P, HD AUDIO
0011	1080i, 2CH AUDIO
0100	1080i, HD AUDIO
0101	1080i, DOLBY/DTS5.1
0110	3D,1080P, 2CH AUDIO
0111	3D,1080P, DOLBY/DTS5.1
1000	3D,1080P, HD AUDIO
1001	4K30, 2CH AUDIO
1010	4K30, DOLBY/DTS5.1
1011	4K30, HD AUDIO
1100	Copy Loop Out
1101	720p, 2CH AUDIO
1110	720p, DOLBY/DTS5.1
1111	720p, HD AUDIO

CONNECTION DIAGRAM



TERMS AND CONDITIONS OF USE

PLEASE READ THE FOLLOWING TERMS AND CONDITIONS CAREFULLY BEFORE USING THIS HARDWARE, COMPONENTS AND SOFTWARE PROVIDED BY, THROUGH OR UNDER A-NeuVideo, INC (COLLECTIVELY, THE "PRODUCT"). By using installing or using the Product, you unconditionally signify your agreement to these Terms and Conditions. If you do not agree to these Terms and Conditions, do not use the Product and return the Product to A-NeuVideo, Inc. at the return address set forth on the Product's packing label at your expense. A-NeuVideo, Inc. may modify these Terms and Conditions at anytime, without notice to you.

RESTRICTIONS ON USE OF THE PRODUCT

It is your responsibility to read and understand the installation and operation instructions, both verbal and in writing, provided to you with respect to the Product. You are authorized to use the Product solely in connection with such instructions. Any use of the Product not in accordance with such instructions shall void any warranty pertaining to the Product. Any and all damages that may occur in the use of the Product that is not strictly in accordance with such instructions shall be borne by you and you agree to indemnify and hold harmless A-NeuVideo, Inc. from and against any such damage.

The Product is protected by certain intellectual property rights owned by or licensed to A-NeuVideo. Any intellectual property rights pertaining to the Product are licensed to you by A-NeuVideo, Inc. and/or its affiliates, including any manufacturers or distributors of the Product (collectively, "A-NeuVideo") for your personal use only, provided that you do not change or delete any proprietary notices that may be provided with respect to the Product.

The Product is sold to you and any use of any associated intellectual property is deemed to be licensed to you by A-NeuVideo for your personal use only. A-NeuVideo does not transfer either the title or the intellectual property rights to the Product and A-NeuVideo retains full and complete title to the intellectual property rights therein. All trademarks and logos are owned by A-NeuVideo or its licensors and providers of the Product, and you may not copy or use them in any manner without the prior written consent of A-NeuVideo, which consent may be withheld at the sole discretion of A-NeuVideo.

The functionality and usability of the Product is controlled by A-NeuVideo, Inc. from its offices within the State of Texas, United States of America. A-NeuVideo makes no representation that materials pertaining to the Product are appropriate or available for use in other locations other than the shipping address you provided with respect thereto. You are advised that the Product may be subject to U.S. export controls.

DISCLAIMERS AND LIMITATION OF LIABILITY

A-NeuVideo may change or modify the Product at any time, from time to time.

THE PRODUCT IS PROVIDED "AS IS" AND WITHOUT WARRANTIES OF ANY KIND EITHER EXPRESS OR IMPLIED. A-NEUVIDEO DOES NOT WARRANT OR MAKE ANY REPRESENTATIONS REGARDING THE USE OR THE RESULTS OF THE USE OF THE PRODUCT'S CORRECTNESS, ACCURACY, RELIABILITY, OR OTHERWISE.

A-NeuVideo has no duty or policy to update any information or statements pertaining to the Product and, therefore, such information or statements should not be relied upon as being current as of the date you use the Product. Moreover, any portion of the materials pertaining to the Product may include technical inaccuracies or typographical errors. Changes may be made from time to time without notice with respect to the Product.

TO THE FULLEST EXTENT PERMISSIBLE PURSUANT TO APPLICABLE LAW, A-NEUVIDEO DISCLAIMS ALL WARRANTIES, EXPRESS OR IMPLIED, INCLUDING, BUT NOT LIMITED TO IMPLIED WARRANTIES OF MERCHANTABILITY, FITNESS FOR A PARTICULAR PURPOSE AND NON-INFRINGEMENT. A-NEUVIDEO DOES NOT WARRANT THE ACCURACY, COMPLETENESS OR USEFULNESS OF ANY INFORMATION WITH RESPECT TO THE PRODUCT. A-NEUVIDEO DOES NOT WARRANT THAT THE FUNCTIONS PERTAINING TO THE PRODUCT WILL BE ERROR-FREE, THAT DEFECTS WITH RESPECT TO THE PRODUCT WILL BE CORRECTED, OR THAT THE MATERIALS PERTAINING THERETO ARE FREE OF DEFECTS OR OTHER HARMFUL COMPONENTS. A-NEUVIDEO WILL USE ITS REASONABLE EFFORTS TO CORRECT ANY DEFECTS IN THE PRODUCT UPON TIMELY WRITTEN NOTICE FROM YOU NOT TO EXCEED 10 BUSINESS DAYS AFTER RECEIPT BY YOU OF THE PRODUCT, BUT YOU (AND NOT A-NEUVIDEO) ASSUME THE ENTIRE COST OF ALL NECESSARY SERVICING, REPAIR AND CORRECTION THAT WAS CAUSED BY YOU UNLESS OTHERWISE AGREED TO IN A SEPARATE WRITING BY A-NEUVIDEO.

UNDER NO CIRCUMSTANCES, INCLUDING, BUT NOT LIMITED TO, NEGLIGENCE, SHALL A-NEUVIDEO BE LIABLE FOR ANY SPECIAL OR CONSEQUENTIAL DAMAGES THAT RESULT FROM THE USE OF, OR THE INABILITY TO USE THE PRODUCT IN ACCORDANCE WITH ITS SPECIFICATIONS, EVEN IF A-NEUVIDEO OR ITS REPRESENTATIVES HAVE BEEN ADVISED OF THE POSSIBILITY OF SUCH DAMAGES. IN NO EVENT SHALL A-NEUVIDEO'S TOTAL LIABILITY TO YOU FROM ALL DAMAGES, LOSSES, AND CAUSES OF ACTION (WHETHER IN CONTRACT, OR OTHERWISE) EXCEED THE AMOUNT YOU PAID TO A-NEUVIDEO. IF ANY, FOR THE PRODUCT.